



Model

MP60

Product Description

Planetary Mixer, 60 litre, Heavy Duty

Product Code

5MP60-1PH 5MP60-3PH





Standard Features

- Heavy duty 60ltr, floor standing, gear driven, planetary mixer
- Particularly suitable for bakeries, hotels, restaurants, canteens etc
- Easy to operate
- Planetary mixing action ensures perfect results
- High torque motor allows mixing of stiffer doughs and larger batches
- 4 fixed speeds: 84, 148, 248 and 436 rpm
- Easy speed-shifting
- Timer
- Emergency stop button
- Interlocking bowl guard and bowl lift
- Dual bowl clamps to lock bowl down
- Stainless steel safety guard with ingredient chute and automatic shut-off when guard is opened at any speed
- Resettable thermal overload protection (NVR device)
- Long lasting lubricant providing abrasion resistant transmission
- Transmission gears are made of heat treated, hardened steel
- Heavy duty, cast iron frame
- Non-slip rubber feet
- Quiet operation
- Heavy duty gearbox
- Industry standard #12 attachment hub

Standard Accessories / Attachments

- 1 x Whisk
- 1 x Beater
- 1 x Dough hook
- 1 x 60 litre Stainless steel bowl
- 1 x Bowl trolley

Warranty

Covered by Metcalfe 3-year warranty (1st year parts and labour, 2nd & 3rd years parts only) and full after sales service

Optional Attachments

Item	Product Code		
Veg Prep Attachment	MPVS12A		
(no plates included)	IVIFV312A		

Item	Product Code		
Meat Mincer Attachment	MPG12SH		
(6mm & 8mm plates included)	IVIFUIZOR		



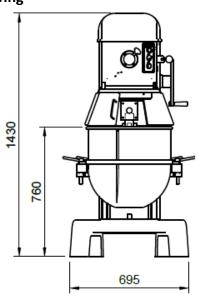


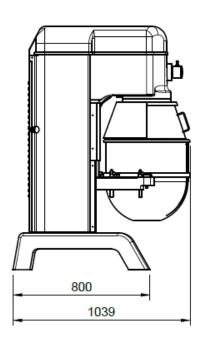
Optional Accessories

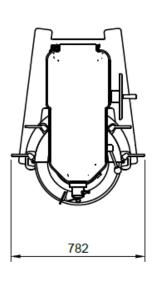
Item	Product Code		
Bowl	MP11091-12-008		
Beater	MP11091-12-001		
Dough Hook	MP11091-12-003		
Whisk	MP11091-12-002		
Bowl Trolley	MP11091-12-011		

Item	Product Code		
30ltr reduction bowl	MP11091-12-007		
30ltr reduction beater	MP11091-12-004		
30ltr reduction dough hook	MP11091-12-006		
30ltr reduction whisk	MP11091-12-005		

Drawing







Specifications

Model	Capacity (Itr)	Phase (Ø)	Motor (Volt)	Frequency (Hz)	AMP (A)	Power (kW / hp)	Speed (rpm)	
MP60 – 1ph	60	1	220-240	50	18	2.25 / 3	84 / 148 / 248 / 436	
MP60 – 3ph	60	3	380-415	50	5.3 total	2.25 / 3	84 / 148 / 248 / 436	

Dimensions | Shipping Information

Model	Overall Dimensions D x W x H (mm)	Net Weight (kg)	Packed Dimensions D x W x H (mm)	Packed Weight (kg)	Volume (m3)	
MP60	1039 x 782 x 1430	455	1150 x 790 x 1680	480	1.526	

We reserve the right to alter the specification and technical details for this item at any time without prior notice.

12/2021

Metcalfe Catering Equipment Ltd

Haygarth Park Blaenau Ffestiniog Gwynedd, LL41 3PF







