



Model

MP30

Product Description

Planetary Mixer, 30 litre, Heavy Duty

Product Code

5MP30-1PH 5MP30-3PH





Standard Features

- Heavy duty 30ltr, floor standing, gear driven, planetary mixer
- Particularly suitable for bakeries, hotels, restaurants, canteens etc
- Easy to operate
- Planetary mixing action ensures perfect results
- High torque motor allows mixing of stiffer doughs and larger batches
- 3 fixed speeds: 125, 232 and 423 rpm
- Easy speed-shifting
- Timer
- Emergency stop button
- Interlocking bowl guard and bowl lift
- Dual bowl clamps to lock bowl down
- Stainless steel safety guard with ingredient chute and automatic shut-off when guard is opened at any speed
- Resettable thermal overload protection (NVR device)
- Long lasting lubricant providing abrasion resistant transmission
- Transmission gears are made of heat treated, hardened steel
- Heavy duty, cast iron frame
- Non-slip rubber feet
- Quiet operation
- Heavy duty gearbox
- Industry standard #12 attachment hub

Standard Accessories / Attachments

- 1 x Whisk
- 1 x Beater
- 1 x Dough Hook
- 1 x 30 litre Stainless steel bowl

Warranty

Covered by Metcalfe 3-year warranty (1st year parts and labour, 2nd & 3rd years parts only) and full after sales service

Optional Attachments

Item	Product Code		
Veg Prep Attachment (no plates included)	MPVS12A		

ltem	Product Code
Meat Mincer Attachment (6mm & 8mm plates included)	MPG12SH
(online & online places included)	

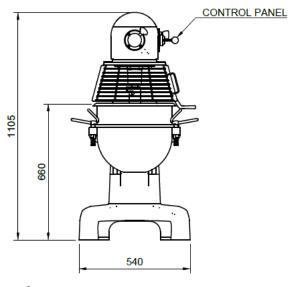


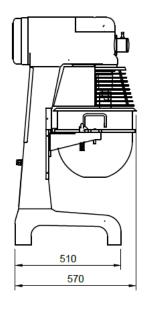
Optional Accessories

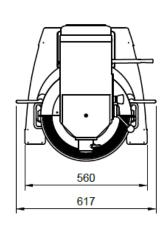
Item	Product Code		
Bowl	MP11031-12-001		
Beater	MP11031-12-002		
Dough Hook	MP11031-12-003		
Whisk	MP11031-12-004		
Bowl Trolley	MP11031-12-005		

Item	Product Code
20ltr reduction bowl	MP11031-12-001M
20ltr reduction beater	MP11031-12-002M
20ltr reduction dough hook	MP11031-12-003M
20ltr reduction whisk	MP11031-12-004M

Drawing







Specifications

Model	Capacity (Itr)	Phase (Ø)	Motor (Volt)	Frequency (Hz)	AMP (A)	Power (kW / hp)	Speed (rpm)
MP30 – 1ph	30	1	220-240	50	8	0.75 / 1	125 / 232 / 423
MP30 – 3ph	30	3	380-415	50	1.9 total	0.75 / 1	125 / 232 / 423

Dimensions | Shipping Information

Model	Overall Dimensions	Net Weight	Packed Dimensions	Packed	Volume
	D x W x H (mm)	(kg)	D x W x H (mm)	Weight (kg)	(m3)
MP30	570 x 617 x 1105	185	700 x 600 x 1280	197	0.538

We reserve the right to alter the specification and technical details for this item at any time without prior notice.

12/2021

Metcalfe Catering Equipment Ltd

Haygarth Park Blaenau Ffestiniog Gwynedd, LL41 3PF







